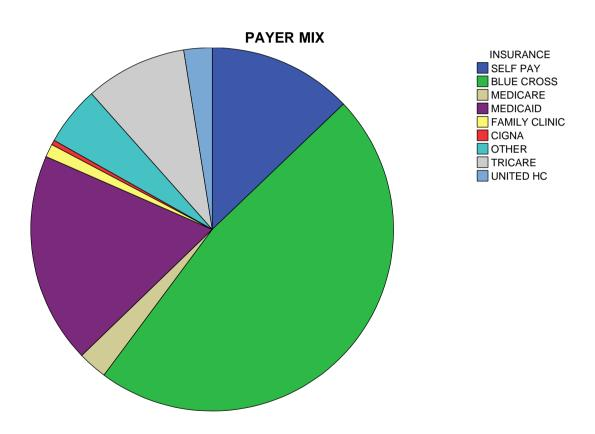
# WOMEN'S HEALTH CARE ASSOCIATES PAYER MIX BY PLM RVUS PERIOD ENDING 123105 WITH 2005 WEIGHTS

		PLM RVUS
INSURANCE	BLUE CROSS	113,532
		47.3%
	MEDICAID	45,083
		18.8%
	SELF PAY	30,923
		12.9%
	TRICARE	21,768
		9.1%
	OTHER	12,626
		5.3%
	MEDICARE	6,227
		2.6%
	UNITED HC	6,040
		2.5%
	FAMILY CLINIC	2,791
		1.2%
	CIGNA	1,011
		.4%
	Total	240,001
		100.0%
		•

9/12/2006

# **WOMEN'S HEALTH CARE ASSOCIATES**

#### PERIOD ENDING 123105 WITH 2005 WEIGHTS



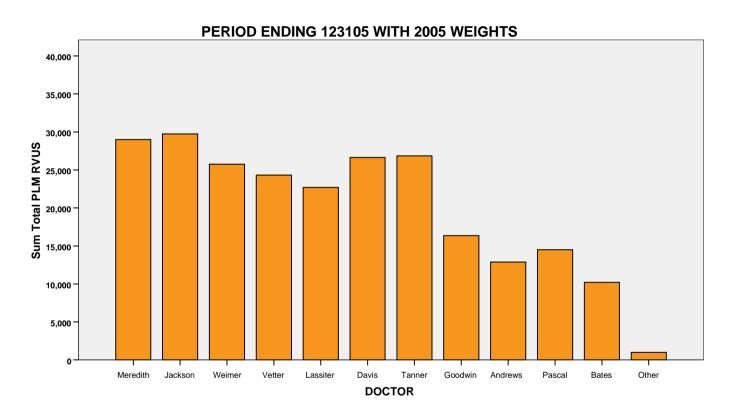
Total Adjusted Collections per PLM RVU is 41.33

Costs are calculated from Component Adjusted Total Operating Costs per Component PLM RVU
The component-derived expense per PLM Work RVU is 40.22
The component-derived expense per PLM Practice RVU is 36.48
The component-derived expense per PLM Malpractice RVU is 39.27

# WOMEN'S HEALTH CARE ASSOCIATES TOTAL PRODUCTION BY PROVIDER PERIOD ENDING 123105 WITH 2005 WEIGHTS

					Total DLM
		MD Work	Practice	Malpractice	Total PLM RVUS
DOCTOR	Meredith	14,580	12,022	2,401	29,003
		12.0%	12.3%	11.7%	12.1%
	Jackson	14,999	12,229	2,512	29,740
		12.3%	12.5%	12.2%	12.4%
	Weimer	13,087	10,483	2,189	25,759
		10.8%	10.7%	10.7%	10.7%
	Vetter	12,517	9,868	1,946	24,332
		10.3%	10.1%	9.5%	10.1%
	Lassiter	11,405	9,464	1,834	22,703
		9.4%	9.7%	8.9%	9.5%
	Davis	13,517	10,693	2,434	26,643
		11.1%	10.9%	11.9%	11.1%
	Tanner	14,118	10,478	2,269	26,865
		11.6%	10.7%	11.1%	11.2%
	Goodwin	8,437	6,570	1,359	16,366
		6.9%	6.7%	6.6%	6.8%
	Andrews	6,148	5,865	865	12,879
		5.1%	6.0%	4.2%	5.4%
	Pascal	7,009	5,993	1,505	14,507
		5.8%	6.1%	7.3%	6.0%
	Bates	5,060	4,053	1,091	10,204
		4.2%	4.1%	5.3%	4.3%
	Other	611	264	126	1,000
		.5%	.3%	.6%	.4%
	Total	121,488	97,982	20,531	240,001
		100.0%	100.0%	100.0%	100.0%

# **WOMEN'S HEALTH CARE ASSOCIATES**



# WOMEN'S HEALTH CARE ASSOCIATES New Patient Mix for Selected Services

							CPTC	ODE					
		9920		992		992		992		992		Total	Visits
		Sum	Row Sum %	Sum	Row Sum %	Sum	Row Sum %	Sum	Row Sum %	Sum	Row Sum %	Sum	Row Sum %
DOCTOR	Meredith	1	.5%	8	4.3%	108	58.4%	68	36.8%		.0%	185	100.0%
	Jackson	3	1.4%	20	9.7%	173	83.6%	10	4.8%	1	.5%	207	100.0%
	Weimer	10	3.0%	75	22.5%	150	45.0%	98	29.4%		.0%	333	100.0%
	Vetter		.0%	6	2.8%	41	18.9%	120	55.3%	50	23.0%	217	100.0%
	Lassiter	1	.3%	62	17.4%	290	81.5%	3	.8%		.0%	356	100.0%
	Davis	4	1.9%	68	31.5%	93	43.1%	51	23.6%		.0%	216	100.0%
	Tanner	5	2.1%	51	21.2%	76	31.5%	99	41.1%	10	4.1%	241	100.0%
	Goodwin	2	.6%	2	.6%	44	14.3%	108	35.1%	152	49.4%	308	100.0%
	Andrews	8	1.3%	317	52.3%	274	45.2%	7	1.2%		.0%	606	100.0%
	Pascal	1	4.0%	2	8.0%	21	84.0%	1	4.0%		.0%	25	100.0%
	Bates		.0%		.0%	22	95.7%		.0%	1	4.3%	23	100.0%
	Other		.0%	•	.0%	2	100.0%		.0%		.0%	2	100.0%
	Total Visits	35	1.3%	611	22.5%	1,294	47.6%	565	20.8%	214	7.9%	2,719	100.0%

9/12/2006

# WOMEN'S HEALTH CARE ASSOCIATES DELIVERIES PERIOD ENDING 123105

#### VOLUME

		DOCTOR												
		Meredith	Jackson	Weimer	Vetter	Lassiter	Davis	Tanner	Goodwin	Andrews	Pascal	Bates	Other	Total
CPTCODE	59400	163	164	149	108	114	177	104	81	64	194	153	1	1,472
	59409	1			3	1	10		1		23	4	1	44
	59410	1	3	3	8	2	10	4	3	1	6	1	19	61
	59510	78	83	77	65	65	89	103	58	17	1	13		649
	59514	4	2	5	6	3	10	4	6				10	50
	59515	1												1
	59610		6	3	2	1			1		4			17
	59612										1			1
	TOTAL													
	DELIVERIES	248	258	237	192	186	296	215	150	82	229	171	31	2,295

9/12/2006

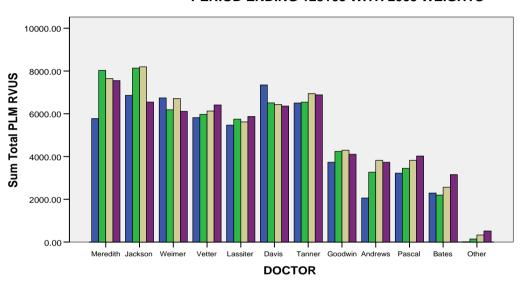
# WOMEN'S HEALTH CARE ASSOCIATES SERVICE MIX BY PROVIDER PERIOD ENDING 123105 WITH 2005 WEIGHTS

TOTAL PLM RVUS

		TYPE					
		GYN	MEDICAL	ОВ	TOTAL PLM RVUS		
DOCTOR	Meredith	8,496	3,999	16,266	28,761		
		29.5%	13.9%	56.6%	100.0%		
	Jackson	9,789	2,513	17,215	29,517		
		33.2%	8.5%	58.3%	100.0%		
	Weimer	9,507	1,606	14,507	25,620		
		37.1%	6.3%	56.6%	100.0%		
	Vetter	10,571	1,386	12,204	24,161		
		43.8%	5.7%	50.5%	100.0%		
	Lassiter	7,805	2,451	12,403	22,660		
		34.4%	10.8%	54.7%	100.0%		
	Davis	6,230	2,232	17,995	26,457		
		23.5%	8.4%	68.0%	100.0%		
	Tanner	9,123	2,741	14,706	26,571		
		34.3%	10.3%	55.3%	100.0%		
	Goodwin	6,096	810	9,355	16,262		
		37.5%	5.0%	57.5%	100.0%		
	Andrews	5,100	1,711	5,999	12,811		
		39.8%	13.4%	46.8%	100.0%		
	Pascal	948	172	13,388	14,507		
		6.5%	1.2%	92.3%	100.0%		
	Bates	585	162	9,456	10,204		
		5.7%	1.6%	92.7%	100.0%		
	Other	20	24	820	864		
		2.3%	2.7%	94.9%	100.0%		
	Total	74,272	19,808	144,315	238,395		
		31.2%	8.3%	60.5%	100.0%		

#### **WOMEN'S HEALTH CARE ASSOCIATES**

#### PERIOD ENDING 123105 WITH 2005 WEIGHTS





# WOMEN'S HEALTH CARE ASSOCIATES PERIOD ENDING 123105 WITH 2005 WEIGHTS

				QUARTER		
		1QTR05 Total PLM RVUS	2QTR05 Total PLM RVUS	3QTR05 Total PLM RVUS	4QTR05 Total PLM RVUS	Total Total PLM RVUS
DOCTOR	Meredith	5,775	8,026	7,648	7,554	29,003
		10.3%	13.3%	12.2%	12.3%	12.1%
	Jackson	6,865	8,135	8,195	6,545	29,740
		12.3%	13.5%	13.1%	10.7%	12.4%
	Weimer	6,744	6,190	6,711	6,113	25,759
		12.1%	10.2%	10.7%	10.0%	10.7%
	Vetter	5,820	5,972	6,126	6,413	24,332
		10.4%	9.9%	9.8%	10.5%	10.1%
	Lassiter	5,470	5,743	5,616	5,874	22,703
		9.8%	9.5%	9.0%	9.6%	9.5%
	Davis	7,347	6,508	6,430	6,358	26,643
		13.2%	10.8%	10.3%	10.4%	11.1%
	Tanner	6,504	6,536	6,945	6,880	26,865
		11.6%	10.8%	11.1%	11.2%	11.2%
	Goodwin	3,731	4,238	4,295	4,102	16,366
		6.7%	7.0%	6.9%	6.7%	6.8%
	Andrews	2,064	3,267	3,819	3,728	12,879
		3.7%	5.4%	6.1%	6.1%	5.4%
	Pascal	3,220	3,444	3,818	4,025	14,507
		5.8%	5.7%	6.1%	6.6%	6.0%
	Bates	2,292	2,194	2,565	3,154	10,204
		4.1%	3.6%	4.1%	5.1%	4.3%
	Other	6	141	330	523	1,000
		.0%	.2%	.5%	.9%	.4%
	Total	55,839	60,394	62,498	61,270	240,001
		100.0%	100.0%	100.0%	100.0%	100.0%